

				_
	LEGEND	AREA CALCULA	TION	
HC	HOLLOW CORE	FIRST FLOOR LIVABLE	3405.0	:
SC	SOLID CORE	SECOND FLOOR LIVABLE	1238.3	_
FD	FRENCH DOOR	TOTAL LIVABLE	4643.3	_
SH	SINGLE HUNG WINDOW	TOTAL LIVABLE	4040.0	_
DH	DOUBLE HUNG WINDOW	CARAGE	704.0	_
FG	FIXED GLASS WINDOW	GARAGE	791.9	_;
CSMT	CASEMENT WINDOW	FRONT PORCH	54.7	
FAT	FULL ARCHED TOP	FIRST FLOOR UNDER THE	4251.6	
S.A.T.	SEGMENTED ARCHED TOP	ROOF		_
TRANS.	TRANSOM			
A.F.F	ABOVE FINISHED FLOOR	TOTAL UNDER ROOF	5489.9	
СО	CASED OPENING			
KS	KNEE SPACE	BRICK LEDGE	174.3	
E.C.	ENTERTAINMENT CENTER			
H.B	HOSE BIBB	TOTAL	5664.2	-
F.C.	FLAT CEILING			_
G.B.	GLASS BLOCK			
GL.	GLASS			
R.S.C.	ROUGH SAWN CEDAR			

TION			GENERAL NOTES		
3405.0	SF	1.	NATURAL GRADE IS 12" BELOW	9.	INTERIOR AND EXTERIOR WALLS
1238.3	SF		FINISH FLOOR 0'-0", U.N.O.		TYPICAL 2X4 STUDS, U.N.O. REFE
4643.3	SF	2.			TO ELEVATIONS FOR EXTERIOR FINISHES.
		3.	RECESS SLAB @ PATIOS 1-1/2" &	10.	BRICK LEDGE TYPICAL 5.5" U.N.O.
791.9	SF	١.	SLOPE 1/4" PER FOOT		
54.7	SF			BEI	DROOM EGRESS WINDOWS
4251.6	SF		1'-6" OPEN WEB W/1-1/8" STURDY FLOOR DECKING (FRAMING		IIMUM 5.7 S.F. OPENABLE AREA XIMUM 44" SILL HEIGHT
			CONTRACTOR TO ADJUST IF TRUSS		IMUM 20" CLEAR WIDTH
5489.9	SF	6	,	MIN	IIMUM 24" CLEAR HEIGHT
		0.	HALLWAY/ROOM U.N.O.		
174.3	SF	7.	IF DOOR ADJACENT TO WALL,		
		۵			
5664.2	SF	0.	WITH AUTOMATIC AND REMOTE		
			DOOR OPENERS AND WILL REMAIN CLOSED WHEN NOT IN USE		
	3405.0 1238.3 4643.3 791.9 54.7 4251.6 5489.9	3405.0 SF 1238.3 SF 4643.3 SF 791.9 SF 54.7 SF 4251.6 SF	3405.0 SF 1238.3 SF 4643.3 SF 4643.3 SF 3. 791.9 SF 54.7 SF 4251.6 SF 5489.9 SF 6. 174.3 SF 7.	3405.0 SF	3405.0 SF

SECOND FLOOR PLAN

SCALE: 1/4" = 1'-0"

CUSTOM HOME

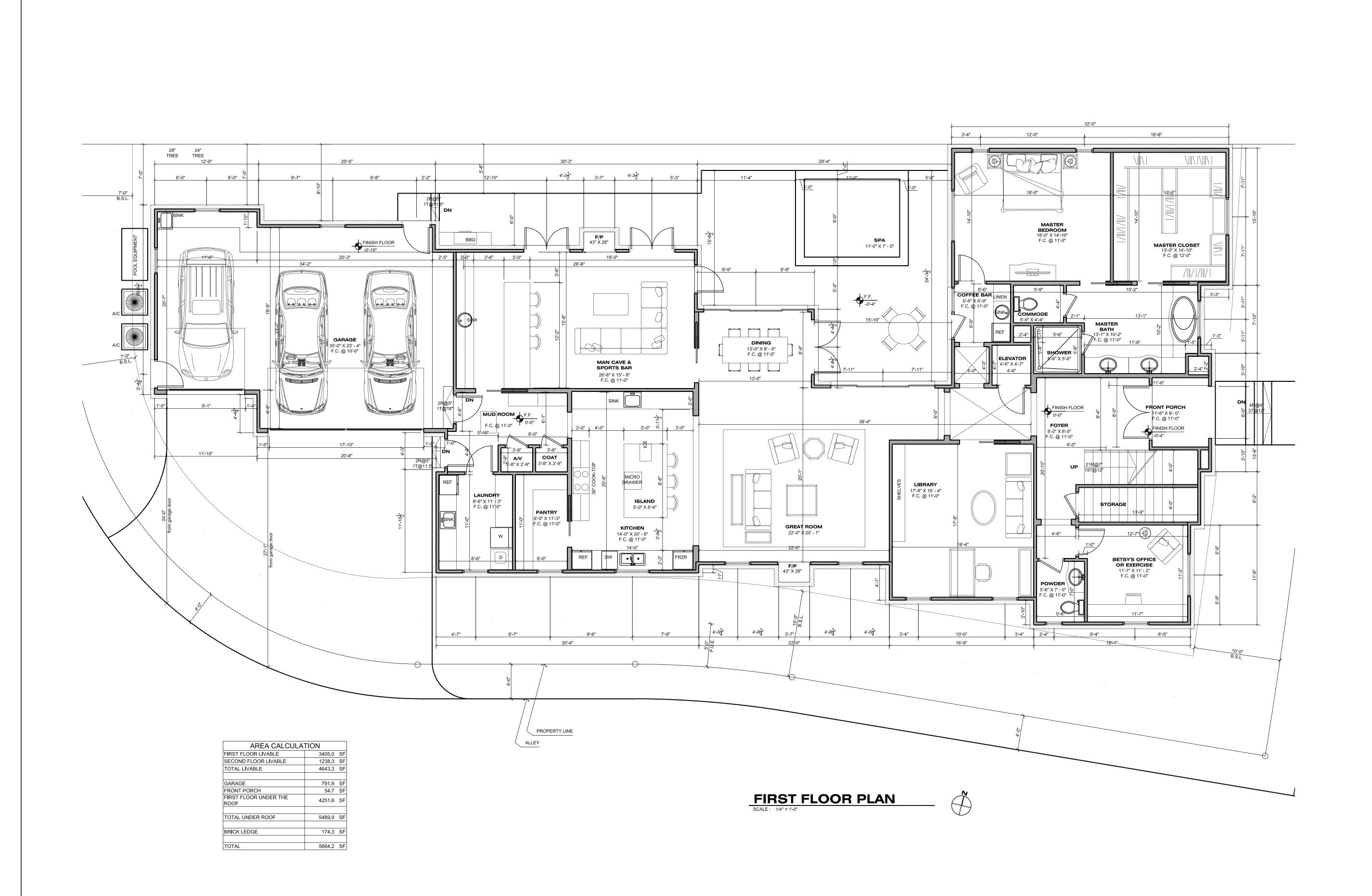
Seal:

Revision:

No. Date Description

sue:

Second Floor Plan



CUSTOM HOME

Seal:

Revision:

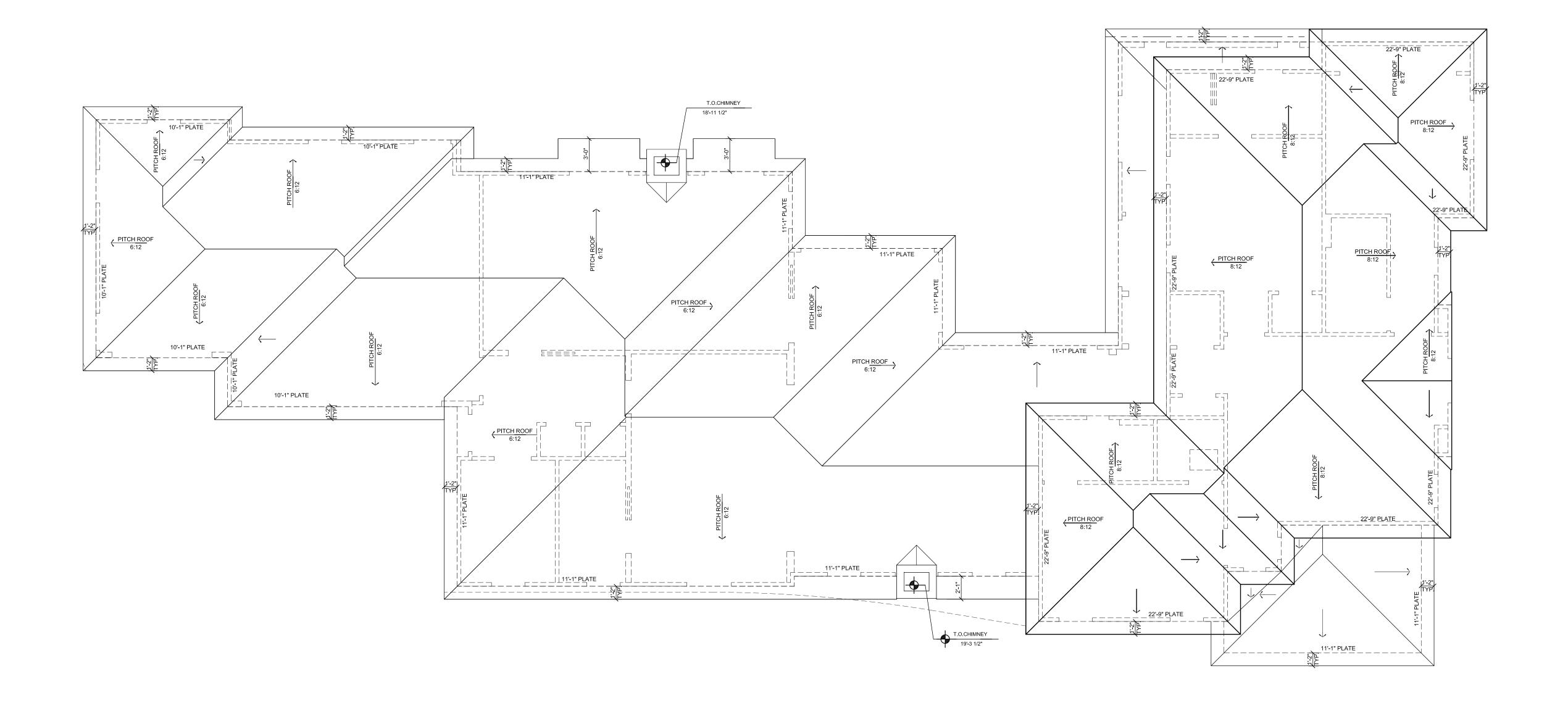
No. Date Description

Issue:
Date Description

Project Number

tle:

First Floor Plan



ROOFING MATERIAL:

CONCRETE BARREL TILE
WITH A MINIMUM 30 YEAR
WEAR.

PITCH 6" = 12", TYPICAL

ROOF HAS BEEN DESIGNED
FOR 1'-6" TRUSSES AND
PLATE HEIGHTS AS NOTED:
FRAMING CONTRACTOR TO
ADJUST AS NECESSARY.

ROOF PLAN

SCALE: 1/4" = 1'-0"



CUSTOM HOME

Seal:

Revision:

No. Date Description

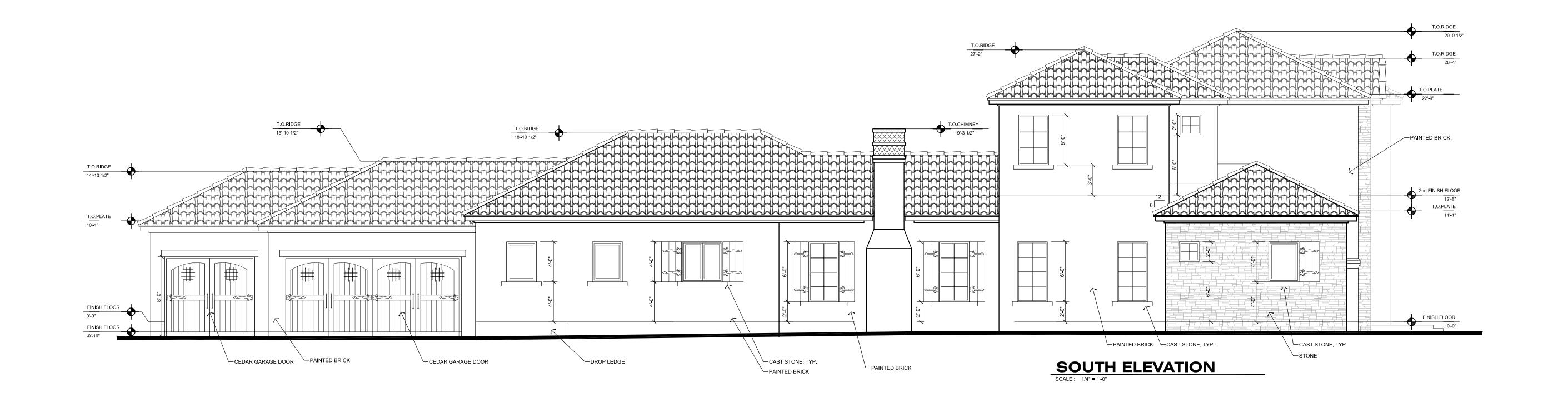
Issue:
Date Description

Project Number:

Roof Plan

et:





CUSTOM HOME

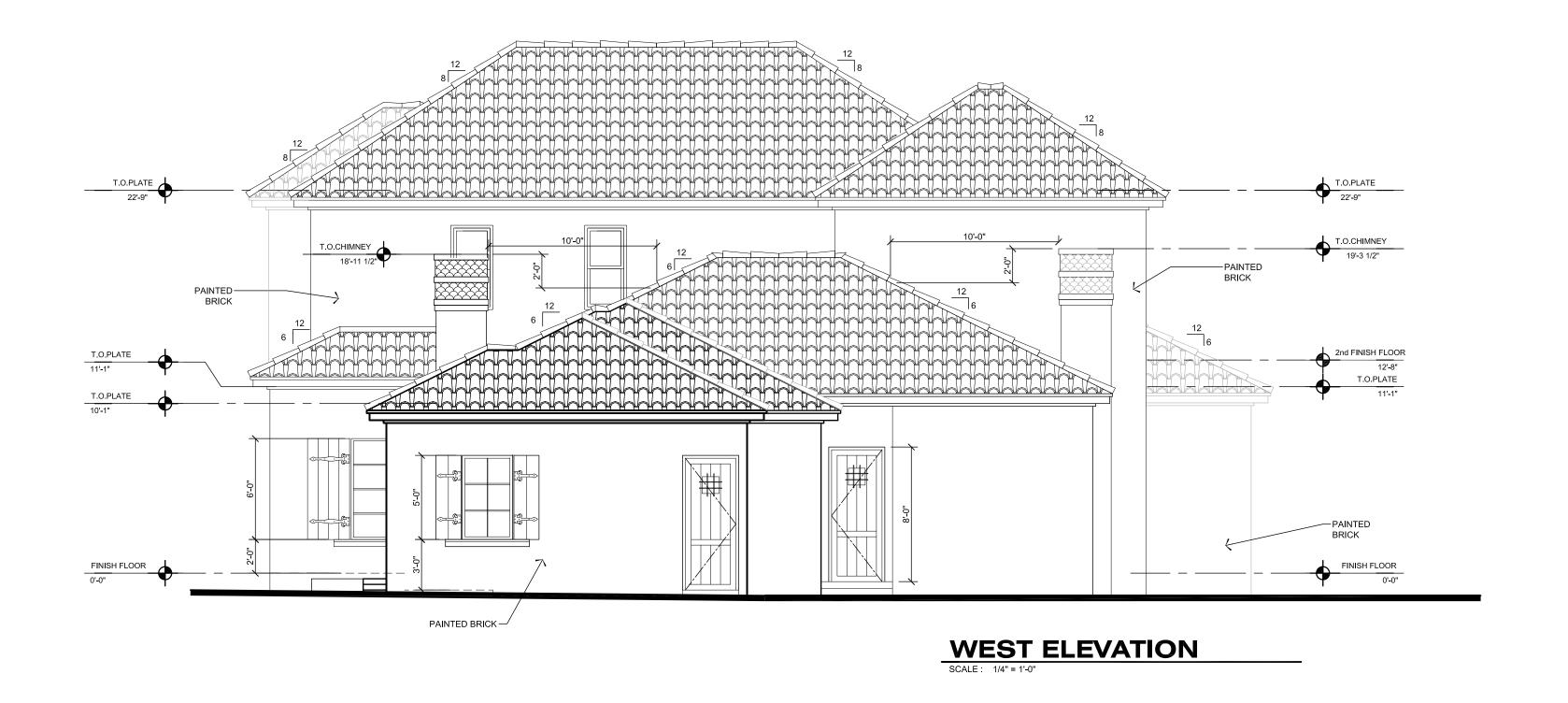
Soale

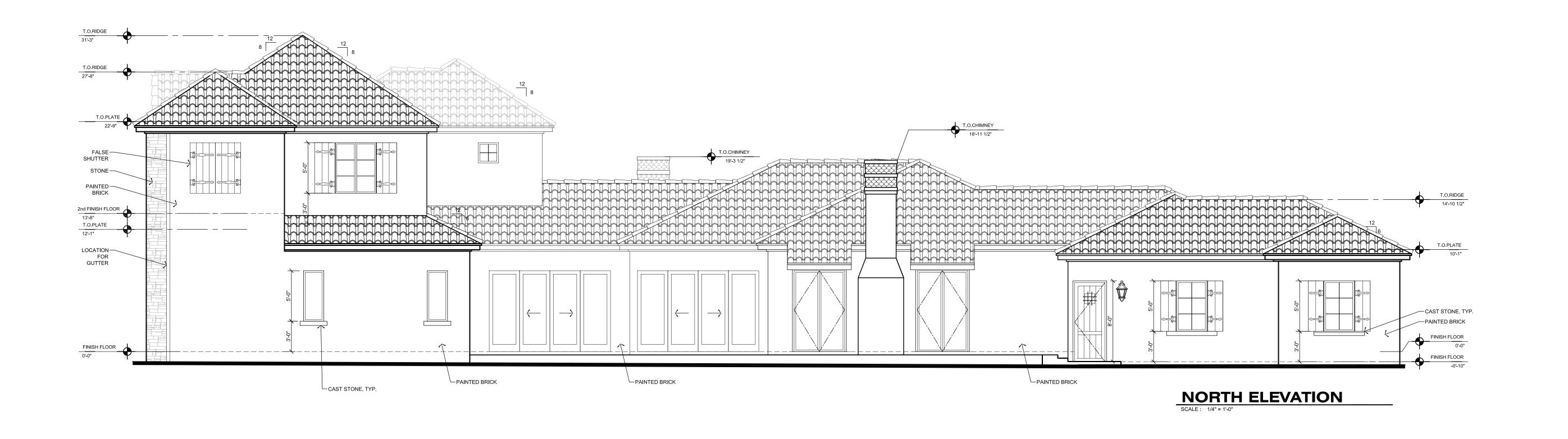
Revision:

No. Date Description

Date Description

Elevations





CUSTOM HOME

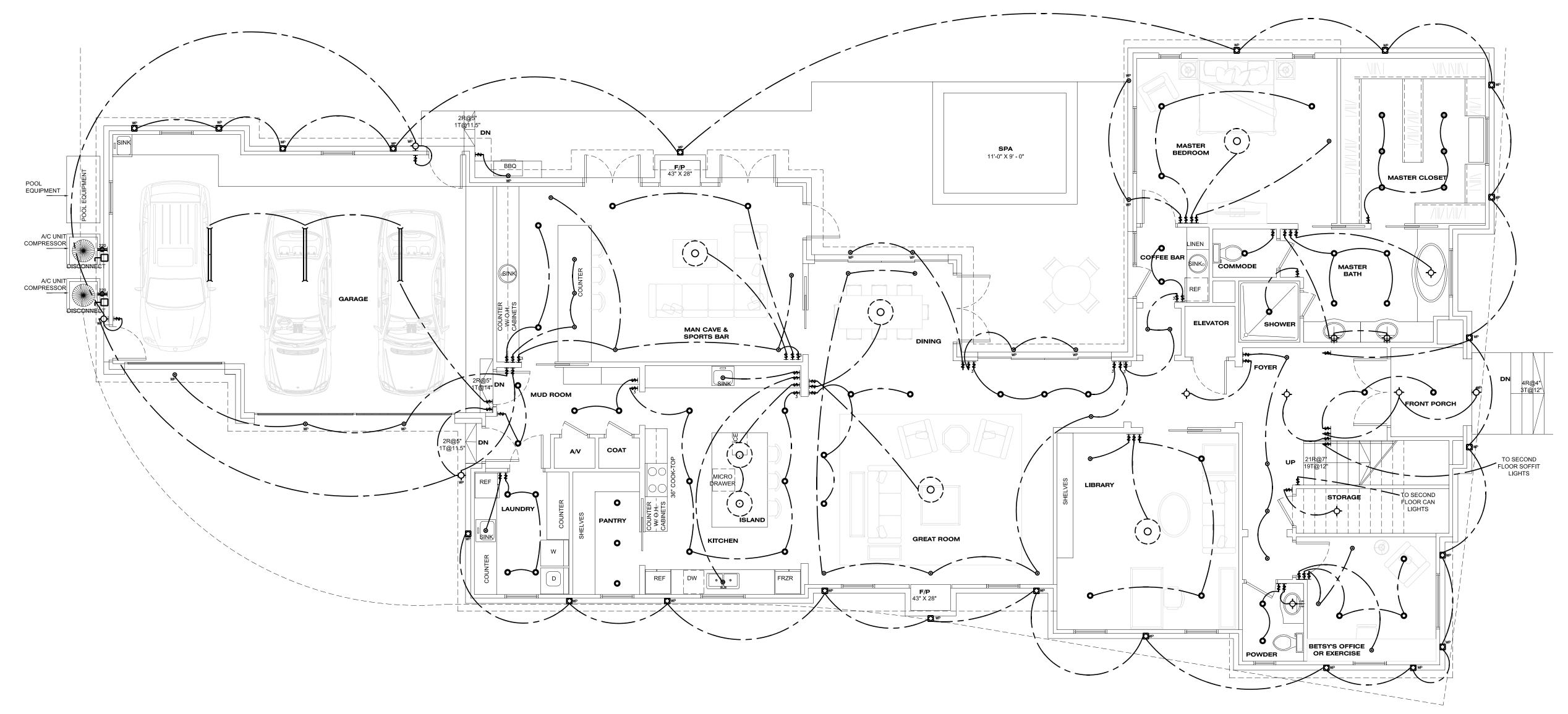
- 1

Revision:

No. Date Description

Date Description

Elevations



ELECTRICAL LEGEND							GENERAL NOTES		
0	SKY LIGHT 12"d SOLATUBE	 60-	SWITCH, SINGLE POLE	SD ②	SMOKE DETECTOR HARDWIRED WITH BATERRY BACK UP	Α.	DWELLING UNIT BEDROOM RECEPTACEL OUTLETS SHALL BE PROTECTED BY ON ARC FAULT CIRCUIT-INTERUPTER 1999. N.E.C. SEC.		
ф	LIGHT. CEILING MTD	142	@ 48" UNLESS NOTED SWITCH, THREE-WAY	cM O	CARBON MONOXIDE DETECTOR BATERRY BACK UP		210-12		
ф	LIGHT, WALL MTD. @ +80" U.N.O.	 45 -	SWITCH, FOUR-WAY	W.P.	WEATHERPROOF (RAINTIGHT)				
0	CAN LIGHT. LED 4"D "IC" RATED.	 47	DIMMER SWITCH	V.P.	VAPOR PROOF				
0	CAN LIGHT. LED 6"D "IC" RATED.	-	RECEP. @ 12" UNLESS	U.N.O.	UNLESS NOTED OTHERWISE				
0	PENDENT		NOTED	(\circ)	OWNER PROVIDED CUSTOM LIGHT				
PO	LIGHT, RECESSED IN CEILING, ADJUSTABLE	 •	RECEP. ONE SIDE SWITCHED						
	LIGHT, RECESSED IN CEILING	220	RECEP. 220V.	 	FIXTURE UNDER CABINET FLOOR				
	UPLIGHTS, 12" A.F.F.	GFCI	RECEP., GRD. FAULT CRT. INTERCEPTOR	급	DISCONNECT				
	LIGHT, RECESSED IN WALL @ +12"		@ +44"	☑	HOSE RECEPTACLE FOR "VAC U FLO" CENTRAL VACUUMING SYSTEM.				
H	TELEPHONE JACK @ +12" OR +44"	 WP	RECEP. WATER PROOF		MATERIAL & INSTALLATION PER MANUFACTURERS RECOMMENDATIONS.				
HIV	TELEVISION JACK @ +12"	•	RECEP., RECESSED IN FLOOR	} -→	MOTIONED SENSORED SECURITY LIGHT				
Ho	PUSH BUTTON	#	RECEP., FOURPLEX	₹	TV DATA: POWER @ +60"				
	CHIME			7					
•	EXHAUST FAN TO OUTSIDE, 5 AIR CHANGES/HR. MIN.								

FIRST FLOOR ELECTRICAL PLAN

SCALE: 1/4" = 1'-0"



CUSTOM HOME

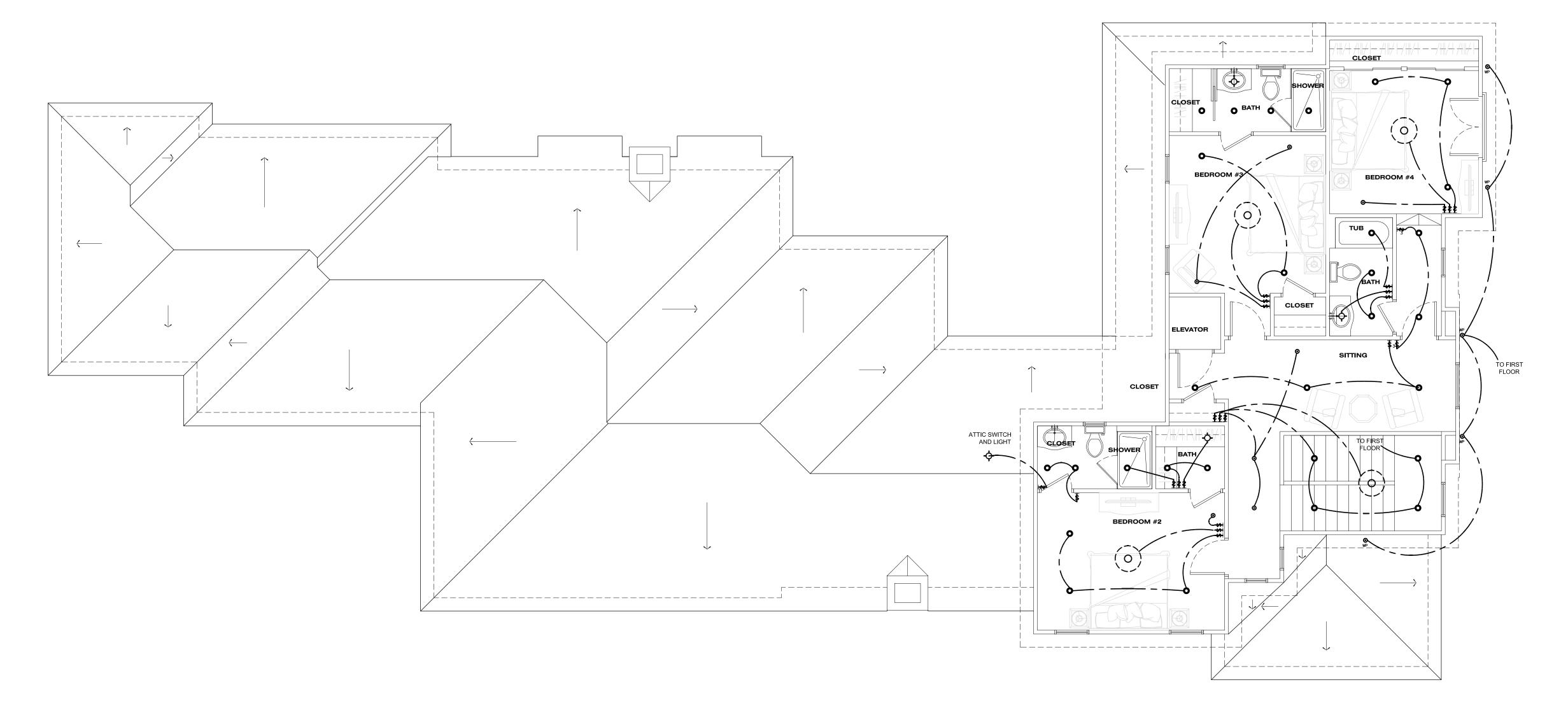
Revision:

No. Date Description

.

First Floor Electrical

Plan



ELI	ECTRICAL LEGEND						GENERAL NOTES
0	SKY LIGHT 12"d SOLATUBE	 49-	SWITCH, SINGLE POLE @ 48" UNLESS NOTED	SD ©	SMOKE DETECTOR HARDWIRED WITH BATERRY BACK UP	A.	DWELLING UNIT BEDROOM RECEPTACEL OUTLETS SHALL BE PROTECTED BY ON ARC FAULT CIRCUIT-INTERUPTER 1999. N.E.C. SEC 210-12
ф -	LIGHT. CEILING MTD	 67	SWITCH, THREE-WAY	Č O	CARBON MONOXIDE DETECTOR HARDWIRED WITH BATERRY BACK UP		210-12
ф	LIGHT, WALL MTD. @ +80" U.N.O.	 43 -	SWITCH, FOUR-WAY	W.P.	WEATHERPROOF (RAINTIGHT)		
0 0	CAN LIGHT. LED 4"d "IC" RATED. CAN LIGHT. LED 6"d "IC" RATED.	 68	DIMMER SWITCH	V.P.	VAPOR PROOF		
0	PENDENT	=	RECEP. @ 12" UNLESS NOTED	U.N.O.	UNLESS NOTED OTHERWISE		
DQ	LIGHT, RECESSED IN CEILING, ADJUSTABLE	₩	RECEP. ONE SIDE SWITCHED	(\circ)	OWNER PROVIDED CUSTOM LIGHT		
	LIGHT, RECESSED IN CEILING	. 220	RECEP. 220V.	<u> </u>	FIXTURE UNDER CABINET FLOOR		
þ	LIGHT, RECESSED IN WALL @ +12"		RECEP., GRD. FAULT	-	DISCONNECT		
\blacksquare	TELEPHONE JACK @ +12" OR +44"	GFCI	CRT. INTERCEPTOR @ +44"	☑	HOSE RECEPTACLE FOR "VAC U FLO" CENTRAL VACUUMING SYSTEM.		
HD	TELEVISION JACK @ +12"	⊨	RECEP. WATER PROOF		MATERIAL & INSTALLATION PER MANUFACTURERS RECOMMENDATIONS.		
⊣⊡	PUSH BUTTON	•	RECEP., RECESSED IN FLOOR	⊬- -	MOTIONED SENSORED SECURITY LIGHT		
	CHIME EXHAUST FAN TO OUTSIDE, 5 AIR CHANGES/HR. MIN.	+	RECEP., FOURPLEX	₹	TV DATA: POWER @ +60"		



CUS		
603	ПОІ	VI 🗀

Cooli

Revision:

No Date Description

ā.

roject Number:

Second Floor Electrical Plan

neet: